****	HILLVIEW SENIOR MEN'S GOLF LEAGUE																		
1000000	NEXT LUNCHEON NEXT YEAR 38th SEASON											ON	000060						
	ROUND 20				D 19 F	RESULTS	3	9/18/	24	HISTORY									
		TEE-TIME			Points					Won				Last 3					
		LIST			over			Poi	nts	in		Minimum	Average	Scores					
		SCHEDULED	New	Assigned	Old			Sco	red	2024	Old	Point	Point	Adjstd Pts					
MEMBER	S	NINE	Quota*	Flight	Quota	WINNE	RS	Front	Back	**	Quota	Score***	Score****	Recent->					
ADEY	DAVE	Front	6	В						\$40	6	5	5.0	5 4 7					
ANGELO	JOHN	Front	7	Α	-4				3	\$50	7	6	6.2	7 6 6					
ANNAIAN	ROBERT	Front	2	D	+1	D Back	\$10		2	\$30	1	0	1.3	1 0 2					
ARMSTRONG	том	Back	6	В	-2			5		\$10	7	6	5.8	7 6 6					
ASSINI	RON	Front	6	В						\$30	6	5	4.8	8 6 5					
BAJDEK	JOE	Back	3	D	+1	D Front	\$20	4		\$60	3	2	2.3	3 3 4					
BARBOSA	RICHARD	Front	3	D						\$50	3	2	1.6	3 2 4					
BARLETTA	JOE	Front	4	D	-2				2	\$100	4	3	2.2	6 5 3					
BARRY	DAVID	Back	7	В	+2			8		\$0	6	5	5.1	6 5 8					
BASTIANI	TONY	Front	3	С	+1				4	\$0	3	2	2.7	3 2 4					
BATTLES	RICHARD	Back	6	С						\$40	6	5	4.8	8 5 5					
BEAUPRE	RONALD	Front	6	C	+1				7	\$70	6	5	4.4	8 5 7					
BEIGHLEY	JAMES	Front	3	С	-2				1	\$20	3	2	2.8	2 3 2					
BENTLEY	ROBERT	Front	12	Α	-1				11	\$110	12	11	10.0	13 11 11					
BERRY	BILL	Back	3	D						\$70	3	2	2.0	4 4 2					
BERTETTI	DAVE	Front	2	D						\$10	2	1	1.3	1 1 2					
BESSONE	CARLO	Front	5	В	-2				4	\$40	6	5	4.5	5 6 5					
BLACKWOOD	BRIAN	Back	3	D	-2			2		\$80	4	3	2.6	3 3 3					
BONGIOVANNI	ANTHONY	Front	5	D	+8	D Back	\$40		9	\$90	1	0	1.7	0 1 9					
воотн	WALTER	Back	3	C	-1			2		\$20	3	2	2.8	2 3 2					
BOTELHO	ARTHUR	Front	4	С	-2				2	\$50	4	3	3.5	4 4 3					
BOYCE	вов	Back	6	В	-2			4		\$30	6	5	5.5	6 5 5					
BROWN	LARRY	Front	3	D	+1	D Back	\$10		4	\$100	3	2	2.9	3 3 4					
BUCKLEY	JIM	Back	5	В	-1			4		\$40	5	4	4.4	6 4 4					
BURDITT	BILL	Front	2	D	<b>EVEN</b>				2	\$50	2	1	1.5	2 2 2					
BURKE	ED	Front	8	Α	-4				5	\$40	9	8	8.8	8 8 8					
BURKE	HANK	Front	10	Α	-2				8	\$70	10	9	9.5	9 10 9					
BURKE	JOE	Front	5	С	+3	C Back	\$10		7	\$60	4	3	3.5	3 4 7					
BUTCHER	SIMON	Back	9	Α						\$60	9	8	7.6	9 10 9					
CALVERT	IAN	Front	9	Α	+1	A Back	\$10		10	\$40	9	8	8.5	8 8 10					
CANNON	JERRY	Back	3	D						\$80	3	2	1.8	1 3 4					
CAPOZZI	DAN	Back	8	Α						\$70	8	7	7.6	8 8 8					
CARDOZA	PAT	Back	3	D	+1	D Front	\$20	3		\$80	2	1	2.3	2 2 3					
CARUCCI	CHARLES	Front	3	С						<b>\$0</b>	3	2	3.2	3 2 2					
CARVER	HAROLD L	Front	1	D						<b>\$0</b>	1	0	0.4	1 0 0					
CATANZANO	PAUL	Back	7	В	+2			8		\$40	6	5	5.6	6 6 8					
CAVALLARO	SEB	Front	5	С	-3				2	\$120	5	4	3.8	4 6 4					
CIACCIA	том	Front	5	В	+1				7	\$40	6	5	3.5	5 5 7					
CICCARIELLO	JOSEPH		4	С						\$0	4	3	3.1	5 3 3					
CIULLA	GUS	Front	5	С	+2				6	\$50	4	3	4.0	5 5 6					
COCCHIARO	TONY	Front	5	В	+1				6	\$30	5	4	4.4	4 5 6					
COLEMAN	FRANCIS	Front	6	С	+2				7	\$50	5	4	4.6	6 4 7					
COLLINS	BILL	Back	5	В						\$20	5	4	4.3	5 5 4					
CONSTANTINE	PETER	Back	4	D	+1	D Front	\$20	5		\$60	4	3	3.2	5 3 5					
COSTELLO	PETER	Back	10	Α	-1			9		\$40	10	9	9.8	11 11 9					
CRANNEL	JON	Back	9	Α	+4	A Front	\$40	11		\$80	7	6	7.7	7 7 11					
CREIGHTON	вов	Back	10	Α						\$50	10	9	9.8	11 11 10					

HILLVIEW SENIOR MEN'S GOLF LEAGUE																
100000	NEXT LUNCHEON NEXT YEAR 38th SEASON															
		ROUND 20		ROUN	D 19 F	RESULTS	9/18	/24	HISTORY							
		TEE-TIME			Points				Won				Last 3			
		LIST			over	••	Po	ints	in		Minimum	Average	Scores			
		SCHEDULED	New	Assigned	Old		Sco	ored	2024	Old	Point	Point	Adjstd Pts			
MEMBER	S	NINE	Quota*	Flight	Quota	WINNERS	Front	Back	**	Quota	Score***	Score****	Recent->			
CRISPO	JAMES	Back	3	С					\$0	3	2	2.4	3 3 2			
CUOZZO	вов	Back	4	С	-1		3		\$90	4	3	3.8	5 3 3			
CURRAN	DAVE	Front	4	С	+4	C Back \$40		6	\$80	2	1	2.8	2 2 6			
D'ENTREMONT	ROGER	Front	3	D	-1			2	\$70	3	2	2.1	3 2 2			
DALEY	ROBERT		1	D					\$0	1	0	0.6	0 1 0			
DASCOLI	ERNIE	Back	9	Α					\$40	9	8	7.9	8 10 8			
DEHART	DON	Front	6	Α	EVEN			6	\$40	6	5	5.2	6 5 6			
DEMAGGIO	DENNIS	Front	8	Α					\$0	8	7	7.6	8 9 8			
DEMAGGIO	KEN	Front	10	Α					\$80	10	9	8.2	11 9 9			
DENARO	PAUL	Front	2	С	-2			0	\$20	2	1	2.2	2 2 1			
DEVOE	ARMAND	Back	2	D	EVEN		2		\$10	2	1	1.9	1 2 2			
DILIEGRO	том	Back	3	С	+1		4		\$30	3	2	2.8	2 3 4			
DINSMORE	FRANK	Back	14	Α	+1		15		\$40	14	13	13.2	13 13 15			
DOHERTY	TED		5	С					\$0	5	4	3.4	7 4 4			
DORSEY	PAUL	Front	5	С	-1			4	\$80	5	4	4.7	6 6 4			
EMMA	SAL	Front	2	D	-1			1	\$70	2	1	1.5	2 2 1			
EVANS	вов	Back	6	С	+3	C Front \$10	8		\$40	5	4	4.9	5 5 8			
FAY	STEVE	Back	2	D	EVEN		2		\$30	2	1	1.8	2 1 2			
FERRARO	FRANK	Front	6	Α	-1			5	\$10	6	5	5.6	6 5 5			
FILOSI	JOHN	Back	10	Α	EVEN		10		\$30	10	9	9.7	10 9 10			
FISHER	WAYNE	Back	8	В					\$50	8	7	6.5	6 6 10			
FITZGERALD	DAVE	Back	8	В	-1		7		\$80	8	7	6.4	9 8 7			
FITZGERALD	RAY	Back	3	D	+1	D Front \$20	4		\$120	3	2	2.3	2 3 4			
FLYNN	JIM	Front	6	В	-5			2	\$60	7	6	5.5	6 6 6			
FRANZOSA	PAT	Back	4	D					\$80	4	3	3.3	3 4 4			
FULLERTON	PAUL	Front	10	Α					\$50	10	9	9.3	10 10 11			
GILARDI	LOU	Back	6	В	-3		3		\$60	6	5	4.9	6 7 5			
GIRARD	BUD	Back	9	В	-1		8		\$60	9	8	8.2	10 10 8			
GOULD	DAVE	Front	8	В	+2	B Back \$10		10	\$50	8	7	6.6	10 7 10			
GRANEY	JOHN	Front	4	D	-2			2	\$70	4	3	2.1	5 3 3			
GRANNAN	BILL	Front	5	Α					\$10	5	4	3.9	4 6 4			
GREEN	ТІМ	Back	7	В	+2		8		\$0	6	5	5.4	7 5 8			
GUNDRUM	ED	Back	8	С	+3	C Front \$10	9		\$90	6	5	6.0	6 7 9			
HAGER	GARY	Front	2	D	+1	D Back \$10		3	\$90	2	1	1.1	2 3 3			
HAHN	TERRY	Front	4	С	-1			3	\$70	4	3	3.3	3 5 3			
HARVEY	DON	Back	7	В	-3		4		\$40	7	6	6.6	8 6 6			
HENDERSON	RON	Back	5	В	+1		6		\$80	5	4	4.8	5 4 6			
HERB	BARRY	Back	11	Α	+3	A Front \$10	13		\$110	10	9	8.9	10 10 13			
HOBBY	HARRIE	Back	5	Α	-5		1		\$30	6	5	5.1	5 5 5			
HOOD	CHET	Back	1	D					\$40	1	0	0.9	0 0 1			
HOYT	GREGORY	Back	13	Α	+1		14		\$90	13	12	11.7	14 12 14			
HUNT	DAVID	Front	6	С	+1			7	\$70	6	5	4.4	5 7 7			
HURTON	BRIAN	Front	9	Α					\$20	9	8	8.2	9 8 8			
JENSEN	RICHARD	Back	7	В					\$20	7	6	6.0	5 7 7			
JESSER	RICHARD	Front	8	В					\$40	8	7	6.4	8 10 8			
JEZOWSKI	JIM	Back	5	С					\$20	5	4	4.0	5 5 4			
JOSEPHSON	BILL	Back	3	С	-4		0		\$20	4	3	2.1	3 3 3			
KAES	отто	Front	9	В	+5	B Back \$40		12	\$90	7	6	6.4	7 6 12			

HILLVIEW SENIOR MEN'S GOLF LEAGUE																	
888888		NEXT	HEON N	YEAR	38th SEASON												
ROUND 20				ROUN	D 19 F	RESULTS	9/18/	24	HISTORY								
		TEE-TIME		110011	Points	120210	0/ 10/		Won		111010		Last 3				
		LIST			over		Poi	ints	in		Minimum	Average	Scores				
		SCHEDULED	New	Assigned	Old		Sco	ored	2024	Old	Point	Point	Adjstd Pts				
MEMBER	RS	NINE	Quota*	Flight	Quota	WINNERS	Front	Back	**	Quota	Score***	Score****	Recent->				
KASPZAK	KENNETH	Back	3	D					\$20	3	2	2.1	4 2 2				
KLOCKOW	DENNIS	Front	2	D	-1			1	\$0	2	1	1.2	1 2 1				
KWIATKOWSKI	CHESTER A	Front	8	Α					\$40	8	7	7.1	8 9 7				
LAMONTAGNE	HENRY	Front	6	В					\$20	6	5	5.4	5 7 5				
LANKOWSKI	JAN	Front	2	D	-1			1	\$10	2	1	1.4	3 2 1				
LAQUIDARA	PETER	Back	8	Α	+1		9		\$20	8	7	7.2	8 7 9				
LARSON	GEORGE	Back	11	Α	+1		11		\$90	10	9	9.1	9 12 11				
LASCOLA	MATT	Back	8	Α	-1		8		\$80	9	8	8.3	8 8 8				
LINEHAN	JEFF	Front	7	В	-2			5	\$80	7	6	5.6	7 8 6				
LOCKE	CHARLES	Back	6	В	<b>EVEN</b>		7		\$30	7	6	5.1	6 6 7				
LOGSDON	PHIL	Front	2	С	EVEN			2	\$60	2	1	2.5	2 1 2				
LONGO	ERNIE	Back	7	С	-3		4		\$70	7	6	5.3	6 8 6				
MACARTHUR	KEN	Back	4	С					\$0	4	3	3.4	4 4 3				
MACDONALD	JOHN	Back	10	Α	-5		7		\$40	12	11	8.5	11 11 11				
MACDONALD	LEONARD	Back	5	В	-4		1		\$10	5	4	3.6	6 4 4				
MACISAAC	DAN	Front	2	С			DQ3		\$0	2	1	2.4	2 2 1				
MAGUIRE	CHARLES	Back	7	В	+1		8		\$0	7	6	5.6	6 7 8				
MARCHESE	JAMES	Front	2	D	-1			1	\$20	2	1	1.4	2 1 1				
MARRIER	PAUL	Back	10	Α					\$30	10	9	9.6	10 10 10				
MAZUR	DAVE	Front	4	С					\$110	4	3	3.7	5 5 5				
MCCORMICK	JOHN	Front	6	В			_		\$20	6	5	5.8	5 5 6				
MCKALLAGAT	SHAWN	Back	7	Α	-1		6		\$60 \$40	7	6 3	6.3 3.4	7 6 6 5 5 4				
MCLELLEN	ERNIE	Front	4	С			200		\$80	4	3	3.4	3 3 5				
MCQUILKIN	JACK	Front	7	D	-		DQ3		\$100	7	6	4.9	5 10 6				
MERCURI MERKEL	RAYMOND DAVID	Back Back	8	D A	-2 -3		5 5		\$60	8	7	6.7	9 7 7				
MILOTTE	ROBERT	Front	4	D	-3 -1		<u> </u>	3	\$10	4	3	3.1	4 3 3				
MORAN	JIM	FIOIIL	2	D D				3	\$0	2	1	1.8	2 2 1				
MULCAHY	BILL	Front	8	A			DQ3		\$20	8	7	7.4	8 8 8				
MURPHY	JAMES	Back	9	A	+1		10		\$10	9	8	8.2	8 8 10				
MURPHY	WILLIAM	Front	2	D					\$40	2	1	1.1	3 1 1				
NESTOR	PETER	Back	6	С	+1		7		\$110	6	5	5.2	6 5 7				
NICHOLS	KEVIN	Front	12	A					\$140	12	11	10.7	12 10 13				
NICIEWSKY	ROSS	Front	5	В	EVEN			5	\$80	5	4	4.6	5 5 5				
NOBLE	FRANK	Back	4	С	-3		1		\$50	4	3	2.4	2 5 3				
NORTON	ANDY	Front	3	D	EVEN			3	\$60	3	2	2.4	2 2 3				
NYE	RAYMOND	Back	5	С	-2		4		\$110	6	5	4.7	6 5 5				
O'CONNELL	ROC	Front	9	Α	+3	A Back \$40		11	\$70	8	7	7.2	8 8 11				
O'DONNEL	PHIL	Back	6	В	-1		5		\$50	6	5	5.1	6 6 5				
O'KEEFE	RON	Front	6	С	+1			7	\$80	6	5	5.0	6 6 7				
PENNY	AL	Back	8	Α					\$60	8	7	6.0	6 9 7				
PETERS	REGGIE	Back	4	D	-2		3		\$100	5	4	3.2	4 4 4				
PITHIS	STEVEN	Back	7	В	<b>EVEN</b>		7		\$50	7	6	5.9	8 9 7				
POORE	LARRY	Front	9	В	-4			5	\$140	9	8	6.4	11 11 8				
POPP	HAROLD	Front	8	Α	-2			6	\$50	8	7	7.7	9 9 7				
PORTER	GLENN	Back	6	В					\$20	6	5	5.8	7 6 5				
QUIMBY	FRANK	Front	9	В	-4			5	\$70	9	8	6.7	11 8 8				
QUINN	PHIL	Back	4	С					\$20	4	3	3.8	4 3 5				
REGO	RICHARD	Back	8	В	+5	B Front \$40	10		\$40	5	4	5.2	5 4 10				

HILLVIEW SENIOR MEN'S GOLF LEAGUE																	
NEXT LUNCHEON NEXT YEAR 38th SEASON									*******	200000							
ROUND 20			ROUND 19 RESULTS 9/18/24							HISTORY							
		TEE-TIME	Points							Won				Last 3			
		LIST			over			Poi	ints	in		Minimum	Average	Sc	ore	s	
		SCHEDULED	New	Assigned	Old		_	Sco	red	2024	Old	Point	Point	Adjs	std	?ts	
MEMBER	S	NINE	Quota*	Flight	Quota	WINNE	RS	Front	Back	**	Quota	Score***	Score****	Rec	ent	.>	
RODENHISER	AL	Front	6	В	-2				4	\$60	6	5	4.8	7	5	5	
ROSS	GEORGE	Back	8	В	-3			5		\$90	8	7	6.2	10	7	7	
SANTOSUOSSO	FREDDY	Front	6	В						\$20	6	5	5.0	6	5	5	
SAVAGEAU	RONALD		0	D						\$0	0	0	0.6	0	0	0	
SEREVITCH	JAMES	Front	8	Α	EVEN				8	\$90	8	7	7.1	8	8	8	
SHAW	JOHN	Back	2	D	EVEN			3		\$50	3	2	1.9	2	2	3	
SIMMONS	GARY	Front	7	В	+2	B Back	\$10		8	\$90	6	5	5.5	5	6	8	
SMITH	ED	Front	10	A	-2				8	\$20	10	9	9.4	11	11	9	
SMITH	PAUL	Front	4	C	-2				3	\$40	5	4	3.9	4	5	4	
SNOW	GEORGE	Back	9	A	+3	A Front	\$10	11	_	\$50	8	7	7.7	7	7	11	
STACK	GEORGE	Duck	5	В	.,	7. 11011	Ψ.0			\$0	5	4	4.9	5	6	5	
STRANDBERG	ROBERT	Front	8	A				DQ5		\$0	8	7	7.5	7	9	8	
STRATTON	RICHARD	Back	7	C	+1			8		\$90	7	6	5.6	7	6	8	
SULLIVAN		Front	11	A	+1	A Back	\$10		12	\$80	11	10	10.5	$\vdash$	11	12	
SULLIVAN	BILL		7	A	-1	A Dack	φIU		6	\$90	7	6	6.8	7	7	6	
	DANIEL	Front Back	2	D	-1			0	0	\$110	2	1	1.7	1	3	1	
TALBOT	WALTER					D. Frank	640			\$60	5	4	4.7	4	4	8	
TAMMARO	FRANK	Back	6	В	+3	B Front	\$10	8		\$90	10	9	8.6	_	11	9	
TAYLOR	JAMES	Front	10	A	-1				9	\$0		1		_		2	
TOMPKINS	RICHARD		2	D							2		2.6	2	2	6	
TRICCA	CARL	Front	5	С	+2				6	\$10	4	3 5	4.4	7	4	7	
TRUITT	DON	Front	6	В				DQ3		\$30	6		5.9		7		
TSAKOS	NICK	Back	7	С	+4	C Front	\$40	9		\$80	5	4	5.1	6	6	9	
VIEIRA	JAMES	Front	1	D						\$0	1	0	1.7	1	1	0	
WALDEN	GEORGE	Back	4	С	EVEN			4		\$20	4	3	3.6	3	3	4	
WALKER	BILL	Front	4	С						\$20	4	3	3.3	4	3	3	
WALL	FRANK	Front	7	С						\$70	7	6	5.2	8	9	6	
WALSH	ТОМ	Back	7	<u>A</u>						\$40	7	6	6.6	6	7	6	
WARD	CHARLES	Back	4	В	-3			1	_	\$0	4	3	4.9	4	4	3	
WEINER	LAWRENCE	Front	2	D	+1	D Back	\$10		2	\$100	1	0	1.0	2	1	2	
WHALEN	KEVIN	Front	2	<u>D</u>						\$20	2	1	0.8	1	0	3	
WILDER	MARK		1	D						\$0	1	0	1.0	1	1	1	
WINSLOW	BILL	Back	6	С	+2			8		\$90	6	5	4.9	-	_	8	
WITT	FRANK	Back	1	D						\$10	1	0	0.5	1	0	1	
										\$0					_	_	
										\$0						4	
										<b>\$0</b>						_	
DOLING 40		ecurpiii r	D 01	AIF-144 CAS	-MDERG	47		********	OLICE	- 43/04	HOUGE	- ELACTO O	CDC - AVC	. D.	T 0	, E.	
ROUND 19 PLAYED FRONT NINE	60	SCHEDULE FRONT NINE	<u>D ON</u> 87	NEW ME				NEW (			•	of LAST 3 S E SCORES			1 50	·K)	
PLAYED BACK NINE	63	BACK NINE	82	TOTALIV	IEWIDER	S 111		**WIN				R MEMBER			иОБ	) E	
TOTAL PLAYERS	123	UNSCHEDULED		RAINOUT or	OPEN	OATE 1						RE = OLD				-	
TOTALTERO	123	CHOCHEDOLED	J	TAMED OF OR	O. LIV L	ALE I					500	L - OLD (	ZOOTA WITH				
WHITE TEE MEMBERS	47	1		AVERAG	E QUOT	A 5.7		****	AVG PN	IT SCR	- CUMUL	ATIVE SING	CE SEASON	STA	٩RT		
GOLD TEE MEMBERS	130				VERALL							INTIL 4 ROL					
COLD TEL WIEWIDERS	130	ı		AF3 U	LIVALL	4.0		LAG	, GEA	2014 3	ALUE U	TIL 4 NO	ANE ANE	LA		_	
DQ = DISQUALIFIED	]		NEW QUOTA	ASSIGNED FLIGHT		WINNE	ERS TO	DATE	155		GC	LF PRIZES	TO DATE		42	8	
TEE CHOSEN	WHITE				МІ	JST PLAY	FROM	/ WHI	TE TF	ES	YOU	MUST PLAY	YOUR TEF	EVEN	l IF		
FOR SEASON	GOLD					UST PLAY						ERS IN GROU					
																_	
DQ1 Wrong Nine    DQ2 Wrong Tee    DQ3 Wrong Scorecard Side    DQ4 No Full Last Names    DQ5 No Date or Signature    DQ6 Other																	



# **IF OTHERS ARE WAITING**

# **AND NO POINTS ARE**



# POSSIBLE, PLEASE PICK UP

	ROUND 19	WINNERS
****	FRONT NINE	BACK NINE
****	15 MEMBERS PLAYED +4 WON \$40 +3 WON \$10	16 MEMBERS PLAYED +3 WON \$40 +1 WON \$10
FLIGHT A 45 MEMBERS	JON CRANNEL \$40 BARRY HERB \$10 GEORGE SNOW \$10	IAN CALVERT \$10 ROC O'CONNELL \$40 BILL SULLIVAN \$10
****		
****	20 MEMBERS PLAYED +5 WON \$40 +3 WON \$10	13 MEMBERS PLAYED +5 WON \$40  +2 WON \$10
FLIGHT B 44 MEMBERS	RICHARD REGO \$40 FRANK TAMMARO \$10	DAVE GOULD \$10 OTTO KAES \$40 GARY SIMMONS \$10
****		
****	14 MEMBERS PLAYED +4 WON \$40 +3 WON \$10	18 MEMBERS PLAYED +4 WON \$40
FLIGHT C 44 MEMBERS	BOB EVANS \$10 ED GUNDRUM \$10 NICK TSAKOS \$40	JOE BURKE \$10 DAVE CURRAN \$40
****		
****	11 MEMBERS PLAYED +1 WON \$20	16 MEMBERS PLAYED +8 WON \$40 +1 WON \$10
FLIGHT D 44 MEMBERS	JOE BAJDEK \$20 PAT CARDOZA \$20 PETER CONSTANTINE \$20 RAY FITZGERALD \$20	ROBERT ANNAIAN \$10 ANTHONY BONGIOVANNI \$40 LARRY BROWN \$10 GARY HAGER \$10 LAWRENCE WEINER \$10
****		
	<b>SEPTEMBER 18, 2024</b>	38th SEASON
****		PLAYED >=50% OF ROUNDS
	88% (155) OF MEMBERS	WON 428 GOLF PRIZES



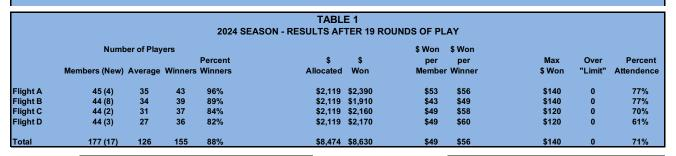
### IF OTHERS ARE WAITING

#### **AND NO POINTS ARE**



### POSSIBLE, PLEASE PICK UP

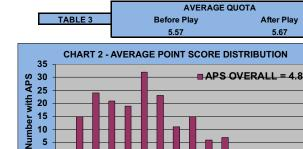
# LEAGUE STATISTICS AFTER 19 ROUNDS OF PLAY

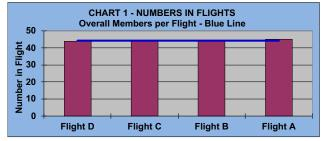


AVERAGE POINTS SCORED OVER QUOTA

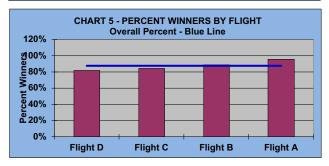
Running Average Round 19

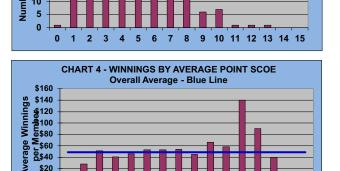
-0.96 -0.23

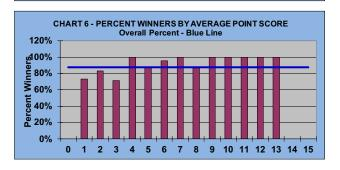












6 7

\$0

1 2 3

8 9 10 11 12 13 14 15



#### IF OTHERS ARE WAITING

### **AND NO POINTS ARE**



## **POSSIBLE, PLEASE PICK UP**

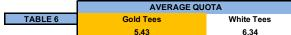
# GOLD AND WHITE TEES COMPARISON

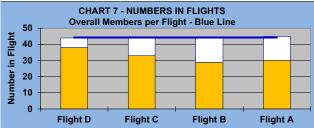
#### **AFTER 19 ROUNDS OF PLAY**

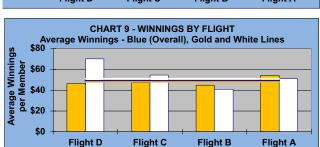


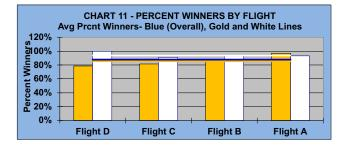
AVERAGE POINTS SCORED OVER QUOTA

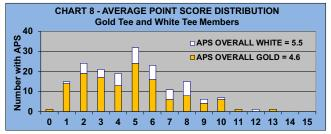
TABLE 5
Gold Tees
White Tees
-0.15
-0.47

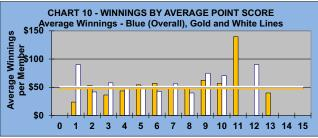


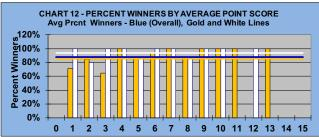












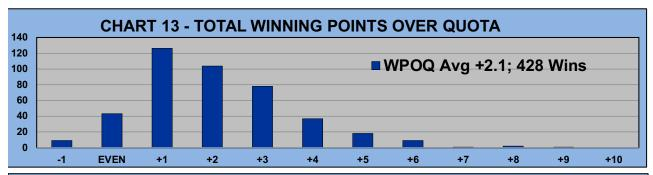


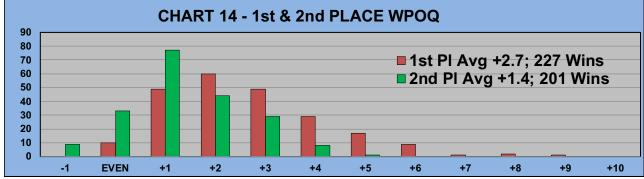
#### WINNING POINTS

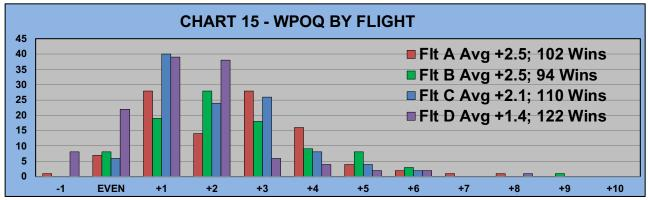
## **OVER QUOTA (WPOQ)**



#### **AFTER 19 ROUNDS OF PLAY**









# **WINNING POINTS**

# **OVER QUOTA (WPOQ)**



#### **AFTER 19 ROUNDS OF PLAY**

